

E91639-

base number Finish

Options

Options

1.To build a product code in our configurator select the specify button on the base model # product page

2. To build a manual product code on this datasheet choose from the options listed below in blue font and add the suffix to the base model #

GENERAL

| Series: Mini Corniche | |
|------------------------------|--|
| Brand: Platek | |
| Division: Exterior | |
| Mounting Type: Recessed | |
| Mounting Location: In-Ground | |
| Subcategory: Walk Over | |

| Subcategory: Walk Over |
|---|
| PHYSICAL |
| Shape: Rectangle |
| Length (mm): 1220 |
| Length (in): 48 ½ |
| Width (mm): 43 |
| Width (in): 1 1/8 |
| Height (mm): 32 |
| Height (in): 1 ½ |
| Light Distribution: Uplight |
| Screws: A4 stainless steel |
| Diffuser: Clear tempered glass |
| Gasket: Gore-Tex valve to prevent condensation |
| Fixture Finish: BLK / WHI / GRY / COR / ANT / BRZ |
| Fixture Material: Extruded Aluminum |
| |

| ELECTRICAL |
|---|
| Lamp Type: LED |
| Total Output Wattage (W): 46 |
| Dimming: Bluetooth technology or DMX |
| Control Gear: DMX |
| Driver Included: No |
| Driver Location: Remote |
| Driver Type: Constant Current - Universal |
| Driver Class: Class 2 |
| Input Voltage (V): 120 - 277 |
| Constant Current (MA): 500 |
| LFD |

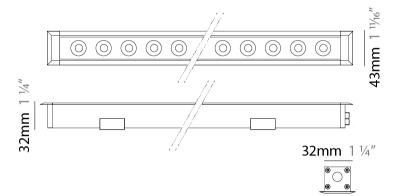
| Input Voltage (V): 120 - 277 |
|------------------------------|
| Constant Current (MA): 500 |
| LED |
| Number of LEDs: 32 |
| Color Temperature (°K): RGBW |
| CRI: >80 CRI |
| Lamp Life (hrs): 60000 |
| Special LEDs offerings: RGBW |
| OPTICAL |

Optic°: 26 / 47 / ELL

| RATINGS AND CERTIFICATIONS |
|--|
| Certified By: Certified for North American Standards |
| IP rating: IP67 |
| IK Rating: IK07 |
| Bug Rating: B1 U0 G0 |

| PROJECT | | |
|-----------|--|--|
| TYPE | | |
| SPECIFIER | | |
| QUANTITY | | |
| DATE | | |

1200mm 47 1/4"

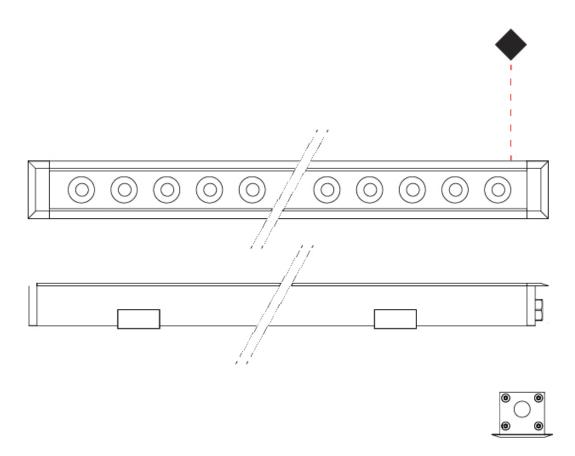






E9I639-

| PROJECT |
|-----------|
| ТУРЕ |
| SPECIFIER |
| QUANTITY |
| DATE |







E9Q114-

base number

Finish Options Lens Options

1.To build a product code in our configurator select the specify button on the base model # product page


2. To build a manual product code on this datasheet choose from the options listed below in blue font and add the suffix to the base model #

GENERAL

| Series: Mini Corniche | |
|----------------------------|--|
| Brand: Platek | |
| Division: Exterior | |
| Mounting Type: Recessed | |
| Mounting Location: Ceiling | |
| Subcategory: Downlight | |

| Mounting Type: Recessed |
|---|
| Mounting Location: Ceiling |
| Subcategory: Downlight |
| PHYSICAL |
| Shape: Rectangle |
| Length (mm): 1220 |
| Length (in): 48 ¹ / ₃₂ |
| Width (mm): 43 |
| Width (in): 1 ³ / ₄ |
| Height (mm): 32 |
| Height (in): 1 ¹ / ₄ |
| Ceiling Thickness (mm): 2 - 13 |
| Ceiling Thickness (in): 1/16 - 1/2 |
| Light Distribution: Downlight |
| Weight (kg): 2.7 |
| Weight (lbs): 5.9 |
| Diffuser: Clear tempered glass |
| Gasket: Gore-Tex valve to prevent condensation |
| Fixture Finish: BLK / WHI / GRY / COR / ANT / BRZ |
| Fixture Material: Extruded Aluminum |
| Cut-out Measurements: 36mm / 1 7/16" x 1210mm / 47 5/8" |
| ELECTRICAL |
| Lamp Type: LED |

| Cut-out Measurements: 36mm / 1 7/16" x 1210mm / 47 5/8" |
|---|
| ELECTRICAL |
| Lamp Type: LED |
| Total Output Wattage (W): 46 |
| Dimming: Bluetooth technology or DMX |
| Control Gear: DMX |
| Driver Included: No |
| Driver Location: Remote |
| Driver Type: Constant Current - Universal |
| Driver Class: Class 2 |
| Input Voltage (V): 120 - 277 |
| Constant Current (MA): 500 |
| LED |
| Number of LEDs: 32 |
| Color Temperature (°K): RGBW |
| CRI: >80 CRI |
| Lamp Life (hrs): 60000 |
| Special LEDs offerings: RGBW |
| OPTICAL |
| Optic°: 26 / 40 / ELL |
| |





1200mm 47 ¼" | 1200mm 47 ¼"



RATINGS AND CERTIFICATIONS

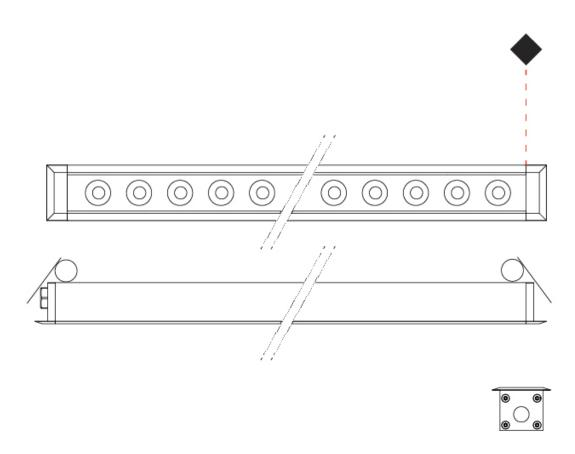
IP rating: IP65
IK Rating: IK07
Bug Rating: B1 U0 G0

Certified By: Certified for North American Standards



E9Q114-

| PROJECT | | |
|-----------|--|--|
| TYPE | | |
| SPECIFIER | | |
| QUANTITY | | |
| DATE | | |







MINI CORNICHE SURFACE

| EO | W | 101 | 2 |
|----|---|-----|---|
| ГЧ | W | 61 | - |

base number

| Fi | nis | sh |
|----|-----|-----|
| 0 | pti | ion |

1.To build a product code in our configurator select the specify button on the base model # product page

2. To build a manual product code on this datasheet choose from the options listed below in blue font and add the suffix to the base model #

GENERAL

| Series: Mini Corniche | |
|-------------------------|--|
| Brand: Platek | |
| Division: Exterior | |
| Mounting Type: Surface | |
| Mounting Location: Wall | |
| Subcategory: Wallwash | |

| Mounting Type: Surface |
|--|
| Mounting Location: Wall |
| Subcategory: Wallwash |
| PHYSICAL |
| Shape: Rectangle |
| Length (mm): 1200 |
| Length (in): 47 1/4 |
| Width (mm): 32 |
| Width (in): 1 1/4 |
| Height (mm): 32 |
| Height (in): 1 ¹ / ₄ |
| Extension (mm): 55 |
| Extension (in): 2 ³ / ₁₆ |
| Light Distribution: Adjustable / Direct |
| Weight (kg): 2.5 |
| Weight (lbs): 5.5 |
| Screws: A4 stainless steel |
| Diffuser: Clear tempered glass |
| Gasket: Gore-Tex valve to prevent condensation inside the fitting. |
| Fixture Finish: BLK / WHI / GRY / COR / ANT / BRZ |
| Fixture Material: Extruded Aluminum |

ELECTRICAL

| ELECTRICAL |
|---|
| Lamp Type: LED |
| Total Output Wattage (W): 46 |
| Dimming: Bluetooth technology or DMX |
| Control Gear: DMX |
| Driver Included: No |
| Driver Location: Remote |
| Driver Type: Constant Current - Universal |
| Driver Class: Class 2 |
| Input Voltage (V): 120 - 277 |
| Constant Current (MA): 500 |
| |

| Constant Current (MA): 500 |
|------------------------------|
| LED |
| Number of LEDs: 32 |
| Color Temperature (°K): RGBW |
| CRI: >80 CRI |
| Lamp Life (hrs): 60000 |
| Special LEDs offerings: RGBW |
| OPTICAL |

Optic°: 26 / 40 / ELL

RATINGS AND CERTIFICATIONS

| RATINGS AND CERTIFICATIONS |
|--|
| Certified By: Certified for North American Standards |
| IP rating: IP65 |
| IK Rating: IK07 |
| Bug Rating: B1 U0 G0 |
| |

| PROJECT | | | |
|-----------|--|--|--|
| TYPE | | | |
| SPECIFIER | | | |
| QUANTITY | | | |
| DATE | | | |
| | | | |

| 1200mm 47 ¹ / ₄ " | " ' ' ' ' |
|---|---------------------------------------|
| <u> </u> | |
| 000000000000000000000000000000000000000 | <u>00000</u> |
| | 32mm 1 1/4" |
| | |
| | 30mm 1 ³ / ₁₆ " |

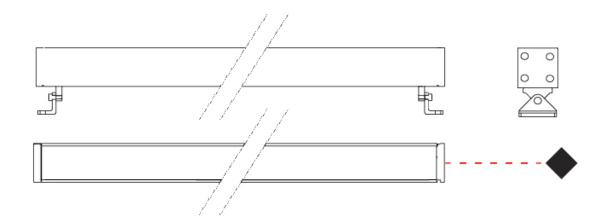




MINI CORNICHE SURFACE

E9W613-

| PROJECT | |
|-----------|--|
| TYPE | |
| SPECIFIER | |
| QUANTITY | |
| DATE | |







MINI CORNICHE

| PROJECT | | |
|-----------|--|--|
| TYPE | | |
| SPECIFIER | | |
| QUANTITY | | |
| DATE | | |

Fixture Finish













Digital: Not all screens are calibrated the same, and therefore, colors will appear differently between screens. **Physical:** When texture is involved, there will be variations in color, character and tone within a product series and between product families.





MINI CORNICHE

| PROJECT | | | |
|-----------|--|--|--|
| TYPE | | | |
| SPECIFIER | | | |
| QUANTITY | | | |
| DATE | | | |

LEGEND

| | | | | | special LED (upon request) PGB_PGBW_tunable |
|-----------------------|--|----------|--|------------|--|
| <u></u> | floor-mounted | ¥ | pivotable | ⊛ | special LED (upon request) RGB, RGBW, tunable, gold+, meat+, art+, fashion+ |
| 7 | wall and ceiling: recessed and surface mounted | C | rotating | 0 | warm dim / natural dimming LED |
| $\overline{\uparrow}$ | ceiling-mounted and wall-mounted | Œ | illuminate tilted | 0 | rechargeable battery powered |
| \rightarrow | wall-mounted | I | color of suspension cable | | fixture with natural vivid LED (upon request) |
| Y | omni-directional light distribution | 1 | length of suspension cable | CRI | color rendering index |
| $\dot{\Delta}$ | direct light distribution | | reflector degree selection | (K) | color temperature |
| X | direct/indirect light distribution | s s | super spot | LM | lumen (luminous flux) |
| Y | indirect light distribution | * | lens | ₩ | efficacy (lumens per watt) |
| | asymmetric light distribution | 8 | lens pack | UGR | Unified Glare Rating (UGR) range from 5-40 |
| | aura light distribution | 0 | shine ring | * | marine grade (AISI 316 stainless steel) |
| R | round wall or ceiling cut-out | 0 | integrated shine ring with diffuser | 3 | walk on |
| Z) | square wall or ceiling cut-out | | free individual colors 01-29 | ② | drive on |
| 4 | the supplied jig specifies the cutout dimensions | Ĉ | individual colors: 00 (free of charge), 01-25 (extra charge) | DSC | Dark Sky Compliance |
| □ ←,→ | minimum distance (meters) lamp - object | ♦ | luminaire part to be colored (F1) | Ġ | Americans with Disabilities Act (less than 4" off the wall located between 27"-84" from floor) |
| $\hat{\pm}$ | recessed depth | | luminaire part to be colored (F2) | | lamp protected against explosion |
| <u></u> | ceiling thickness in mm | • | luminaire part to be colored (F3) | | blown glass using traditional methods by master glass blower |
| 1 | ceiling thickness selection | | luminaire part to be colored (F4) | ● ⑨ | acoustic material |
| | dimmable DP (phase), DV (0-10V), DD (dali), DS (step-dim) | • | luminaire part to be colored (F5) | | protection class I, protection insulation |
| C. CO | included or excluded LED driver/transformer/ control gear | • | color of 3-circuit adaptor | | protection class II, protection insulation |
| 8 | separately switchable | \odot | indirect diffuser | . . | ETL Certified to UL and CSA Standards |
| 9 | sensor | 0 | direct diffuser | շ (Մը) us | UL Certified to UL and CSA Standards |
| | remote control | (1) | ball-proof (upon request) | ® : | CSA Certified to UL and CSA Standards |
| 9 | available upon request | O | accessory | ② | Certified for North American Standards |

IP RATING

| IP20 | protected against ingress of solid bodies greater than 12.5mm (finger) |
|------|---|
| IP33 | protected against ingress of solid bodies greater than 2.5mm protected against sprays of water up to 60 degrees from the vertical (rain) |
| IP40 | protected against ingress of solid bodies greater than 1mm (wire) no protection against the ingress of moisture |
| IP43 | protected against ingress of solid bodies greater than 1mm (wire) protected against sprays of water up to 60 degrees from the vertical (rain) |
| IP44 | protected against ingress of solid bodies greater than 1mm (wire) protected against water splashed from all directions |
| IP54 | protected against limited ingress of dust (wet rooms/covered outdoor areas) protected against water splashed from all directions |
| IP65 | protected against ingress of dust protected against jets of water |
| IP66 | protected against ingress of dust protected against powerful jets of water or heavy seas |
| IP67 | protected against ingress of dust protected against immersion of water between 15cm - 1m for 30 minutes |
| IP68 | protected against ingress of dust protected against immersion of water under pressure for long periods |

IK RATING

above the surface)

| | anaphotic (in the College of the Col |
|------|--|
| IK02 | protected against 0.2 joules impact (equivalent to 0.25kg mass dropped from 80mm above the surface) |
| ІКОЗ | protected against 0.35 joules impact (equivalent to 0.25kg mass dropped from 140mm above the surface) |
| IK04 | protected against 0.5 joules impact (equivalent to 0.25kg mass dropped from 200mm above the surface) |
| IK05 | protected against 0.7 joules impact (equivalent to 0.25kg mass dropped from 280mm above the surface) |
| IK06 | protected against 1 joules impact (equivalent to 0.25kg mass dropped from 400mm above the surface) |
| IK07 | protected against 2 joules impact (equivalent to 0.5kg mass dropped from 400mm above the surface) $$ |
| IKOB | protected against 5 joules impact (equivalent to 1.7kg mass dropped from 300mm above the surface) $$ |
| IK09 | protected against 10 joules impact (equivalent to 5.0kg mass dropped from 200mm above the surface) |

protected against 20 joules impact (equivalent to 5.0kg mass dropped from 400mm above the surface)

protected against 0.14 joules impact (equivalent to 0.25kg mass dropped from 56mm